

INTERIM REPORT Q2 FY23





DISCLAIMER

This presentation and the information herein is not for publication, release or distribution, in whole or in part, directly or indirectly, in or into the United States, Australia, Canada, Japan or South Africa or any other state or jurisdiction in which publication, release or distribution would be unlawful or where such action would require additional prospectuses, filings or other measures in addition to those required under Swedish law.

The presentation is for informational purposes only and does not constitute an offer to sell or issue, or the solicitation of an offer to buy or acquire, or subscribe for, any of the securities mentioned herein (collectively, the "Securities") or any other financial instruments in SAS. No offer will be made to subscribers (including shareholders), or persons acting on behalf of subscribers, in any jurisdiction where applications for such subscription would contravene applicable laws or regulations, or would require additional prospectuses, filings, or other measures in addition to those required under Swedish law. Measures in violation of the restrictions may constitute a breach of relevant securities laws.

None of the Securities have been or will be registered under the U.S. Securities Act of 1933, as amended (the "Securities Act"), or the securities laws of any state or other jurisdiction in the United States, and may not be offered, pledged, sold, delivered or otherwise transferred, directly or indirectly, except pursuant to an exemption from, or in a transaction not subject to, the registration requirements of the Securities Act and in compliance with applicable other securities laws. There will not be any public offering of any of the Securities in the United States.

In the United Kingdom, this presentation is addressed to and directed only at, and is being communicated only to, persons who are "qualified investors" within the meaning of Article 2(e) of the UK version of the EU Prospectus Regulation, which forms part of UK domestic law by virtue of the European Union (Withdrawal) Act 2018, who are (i) persons who have professional experience in matters relating to investments falling within Article 19(5) of the Financial Services and Markets Act 2000 (Financial Promotion) Order 2005, as amended (the "Order"), or (ii) high net worth companies, unincorporated associations and other persons falling within Article 49(2)(a) to (d) of the Order, or (iii) persons to whom it may otherwise be lawfully communicated (all such persons referred to in (i), (ii) and (iii) above together being referred to as "Relevant Persons"). This presentation must not be acted on or relied on by persons in the United Kingdom who are not Relevant Persons.

This presentation contains forward-looking statements that reflect SAS' current view of future events as well as financial and operational development. These statements may include, without limitation, any statements preceded by, followed by or including words such as "intend", "assess", "expect", "may", "plan", "estimate" and other expressions involving indications or predictions regarding future development or trends and other words and terms of similar meaning or the negative thereof. These forward-looking statements have been prepared for illustrative purposes only, are not based on historical facts, are not guarantees of future performance, reflect SAS' beliefs and expectations, and are subject to known and unknown risks, uncertainties and assumptions and other factors that could cause actual events and performance to differ materially from any expected future events or performance expressed or implied by such forward-looking statements. As a result of these risks, uncertainties, assumptions and other factors, you should not place undue reliance on these forward-looking statements as a prediction of actual future events or otherwise. The information contained in this presentation is subject to change without notice and, except as required by applicable law, SAS does not assume any responsibility or obligation to update publicly or review any of the forward-looking statements contained in it, whether as a result of new information, future events or otherwise. Nothing in this presentation constitutes or should be construed as constituting a profit forecast.



Q2 FY23 IN BRIEF

- Continued positive trend for passenger demand
- Our ramp-up is on track: RPK increase with 39% and ASK increase with 25% compared to last year
- Ten new routes for upcoming summer and autumn
- New direct intercontinental routes inaugurated
- EBT amounted to -1.4 billion SEK, an improvement of 143 MSEK year-on-year
- Steady progress in SAS FORWARD. Equity solicitation process now started.
- New sale and leaseback agreements for ten new Airbus A320neo
- New steps towards fossil free aviation
- Ruling by the General Court of the EU Court no immediate impact on SAS' business, still expect to obtain approval for the various measures since 2020

	Q2-23	Q2-22	Change
Passengers (000)	5,354	3,931	+36%
Capacity ASK (mill)	9,144	7,306	+25%
Revenue (MSEK)	8,955	7,048	+27%
Operating expenses (MSEK)	-9,941	-7,811	+27%
EBT (MSEK)	-1,414	-1,557	+9%

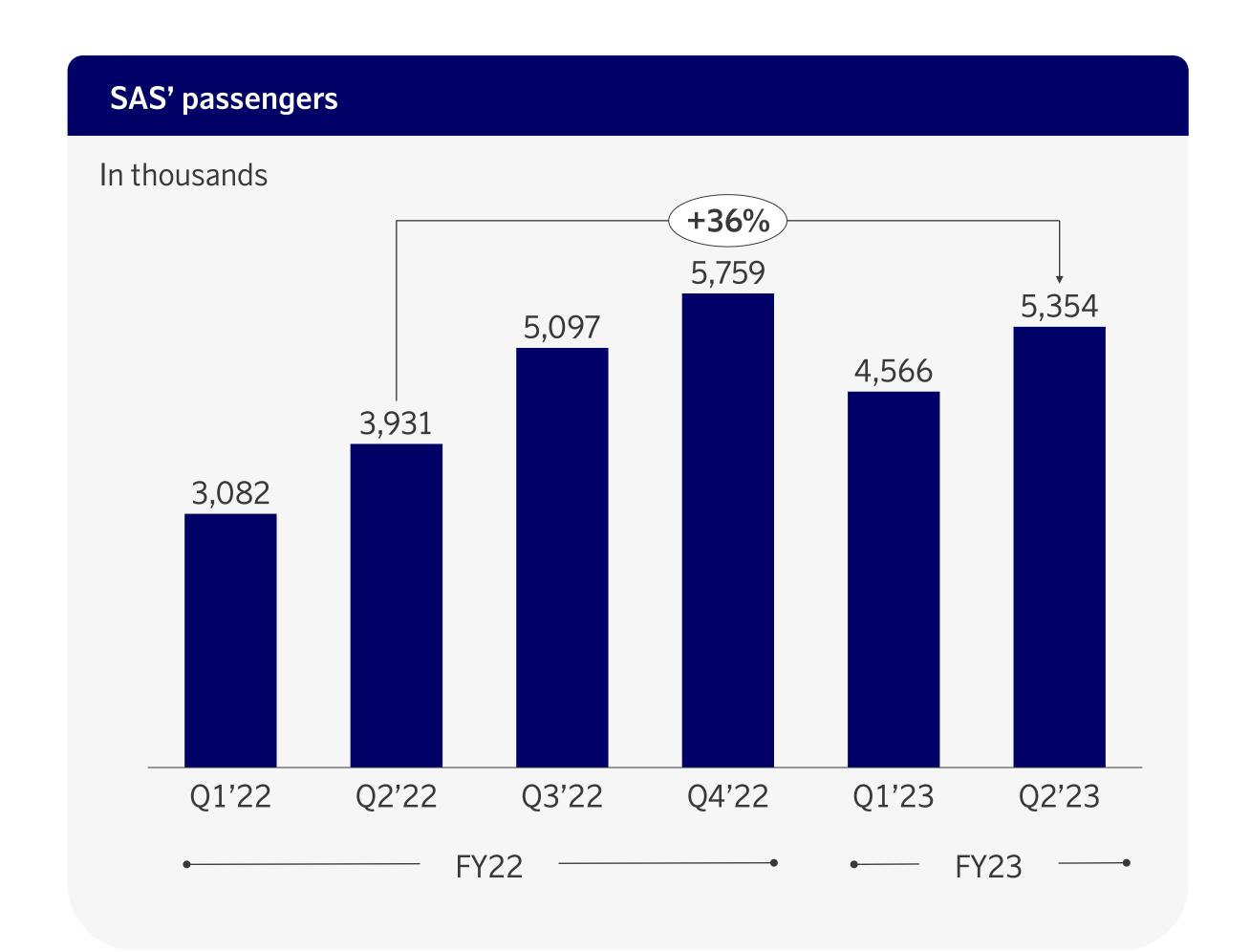




PASSENGER DEMAND

Positive trend continued during the 2nd quarter

- Underlying demand for travel remained healthy despite economic uncertainties
- Ten new routes added for upcoming summer and autumn new frequencies to popular destinations
- Resuming traffic Copenhagen Tokyo in June and Copenhagen – Bangkok in autumn
- A new route to Agadir, Morocco, from both Copenhagen and Stockholm
- Inauguration of three new routes to New York: from Copenhagen to JFK and from Gothenburg and Aalborg to Newark

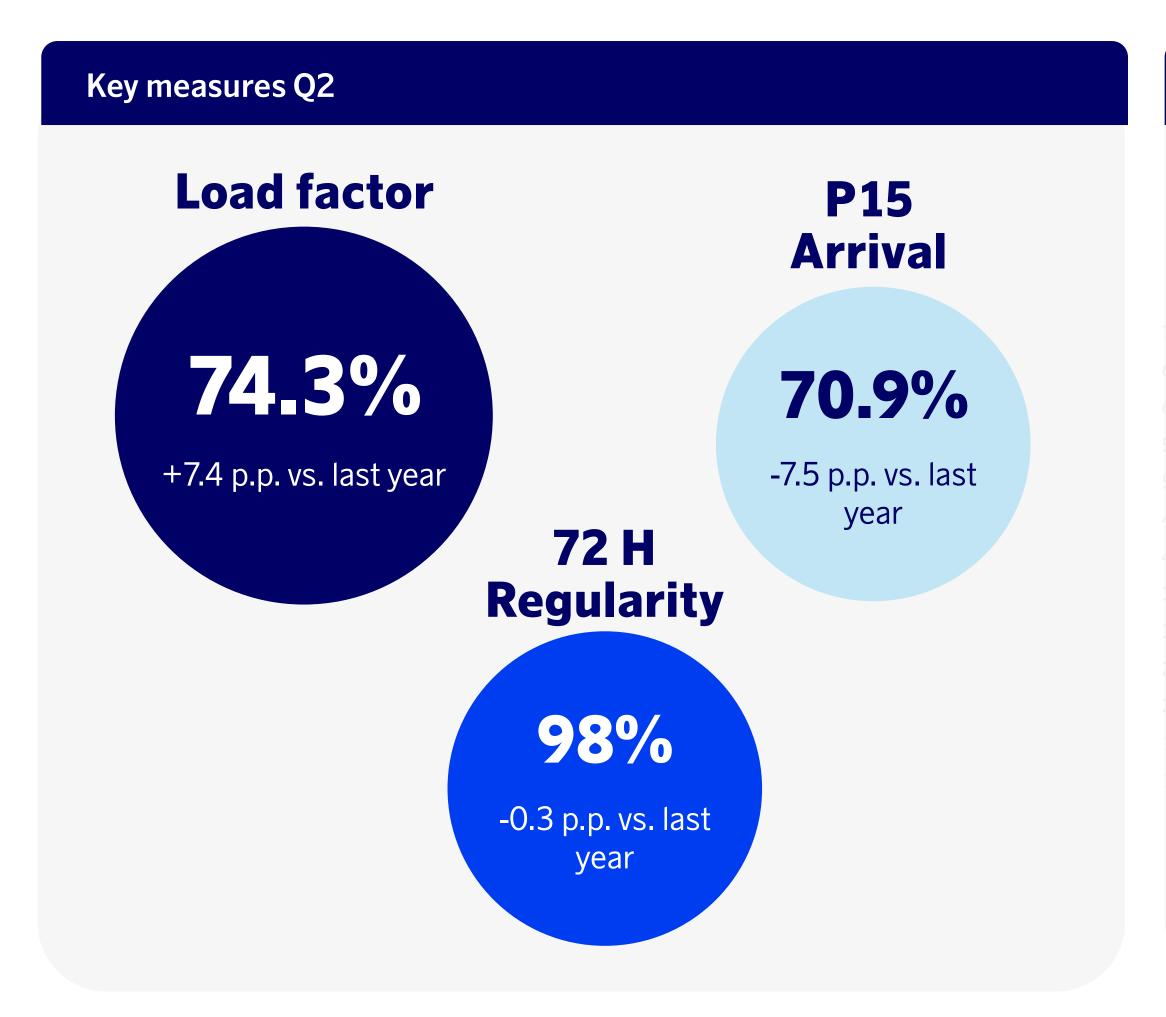


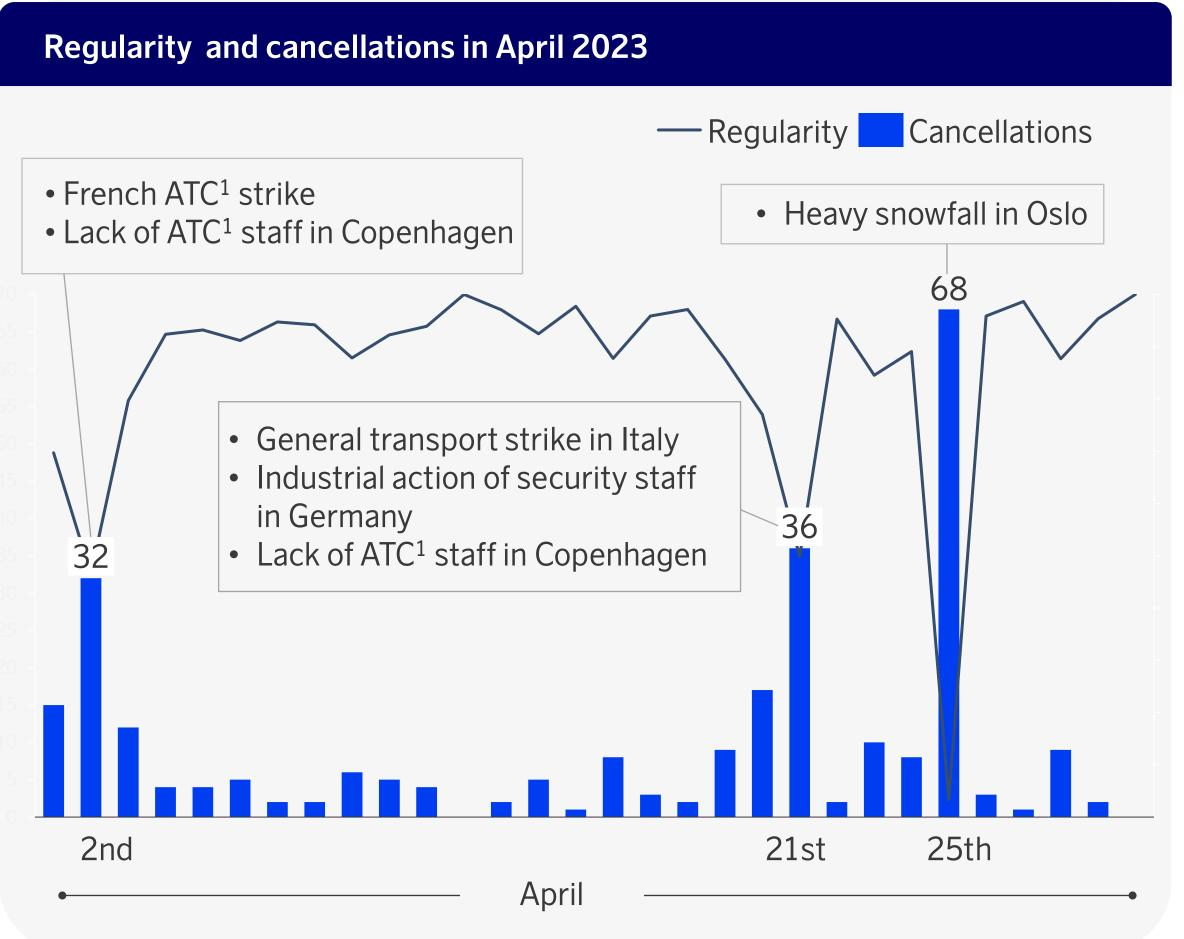




OPERATIONAL PERFORMANCE

External events have significant impact on SAS operational performance





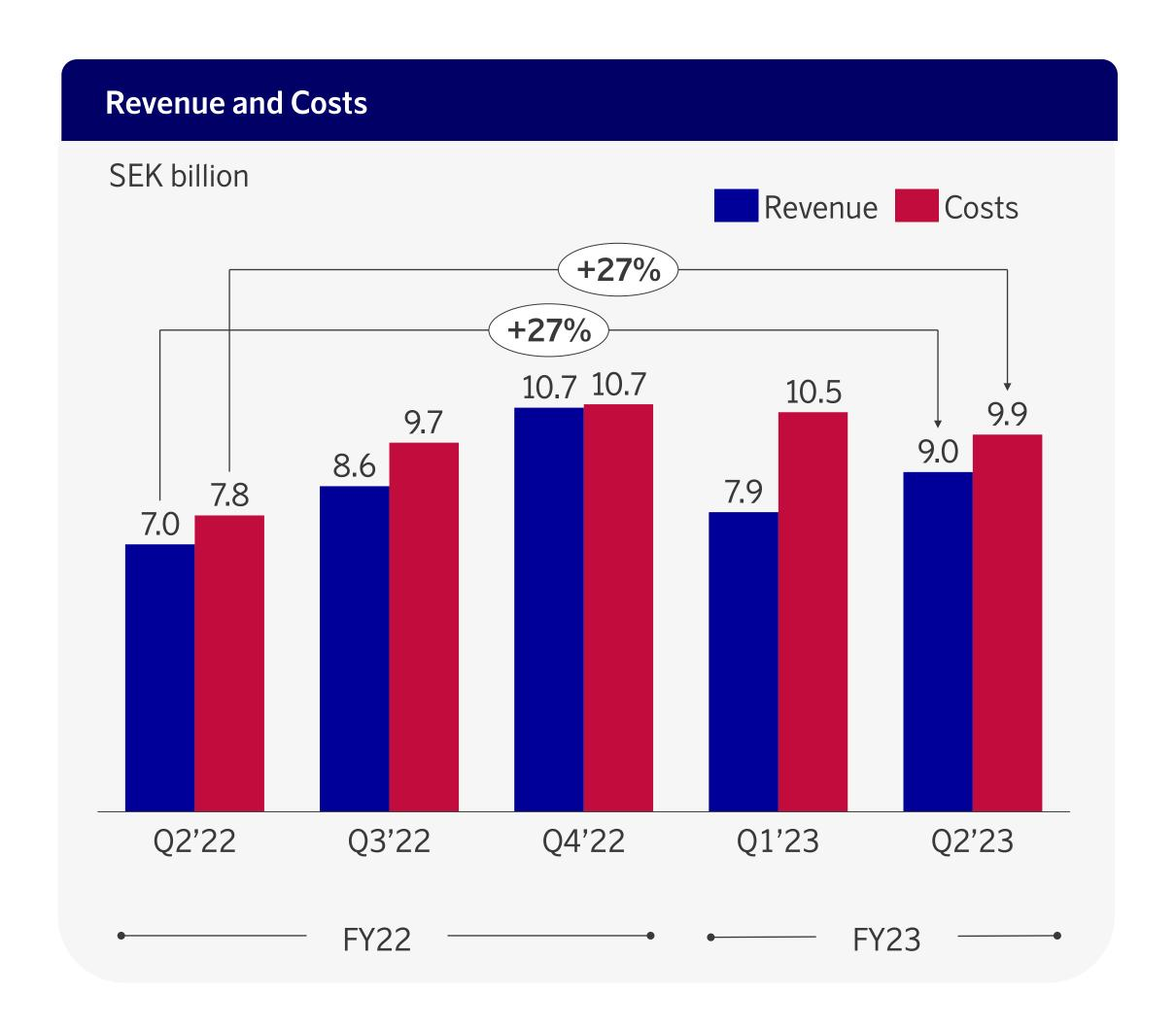




FINANCIALS

TOTAL REVENUE AND COST

Increase in total revenue



Revenue

Mainly driven by higher passenger numbers and higher load factor

Cost

 Mainly driven by higher traffic volumes. Impacted by jet fuel prices and currency (USD/SEK)

Summary

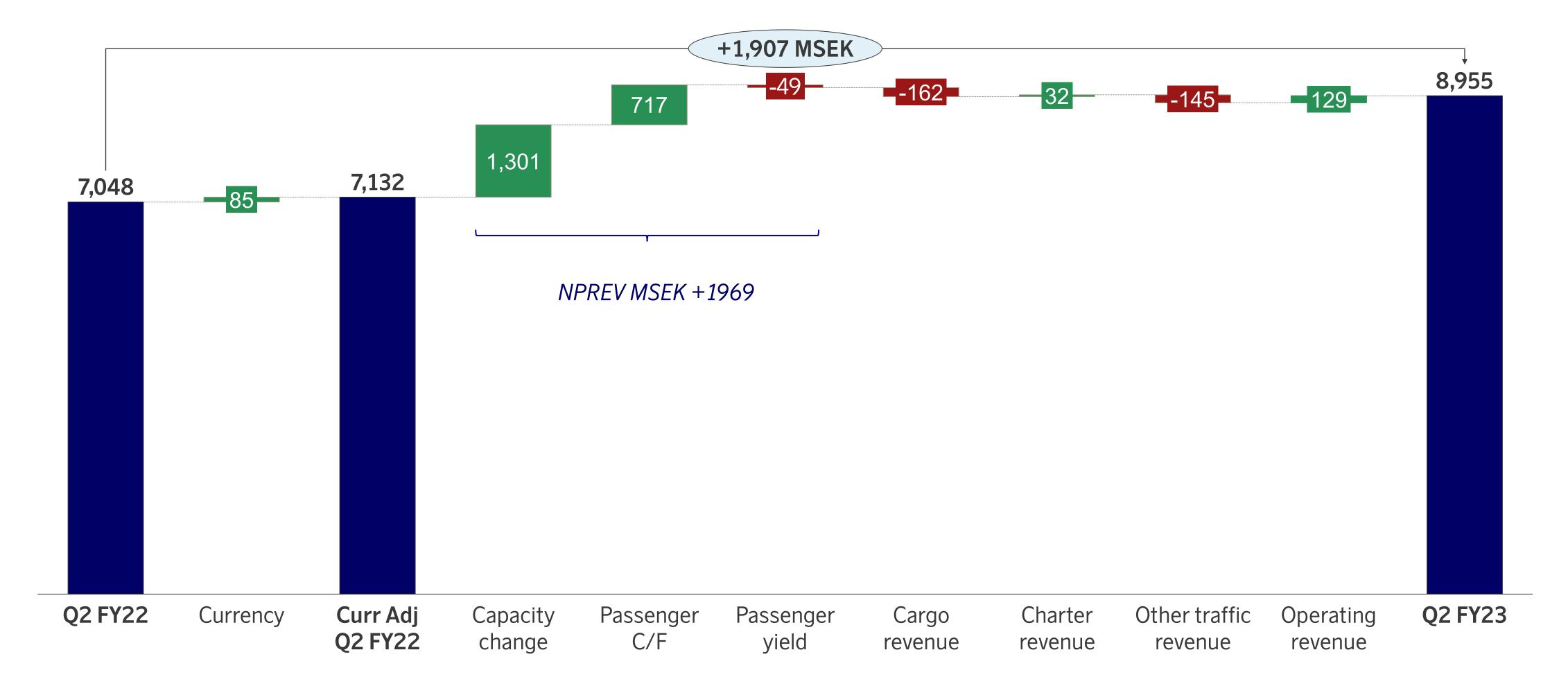
Total revenue in Q2'23 increased by SEK 1.9 bn vs. LY and costs increased by SEK 2.1bn vs. LY





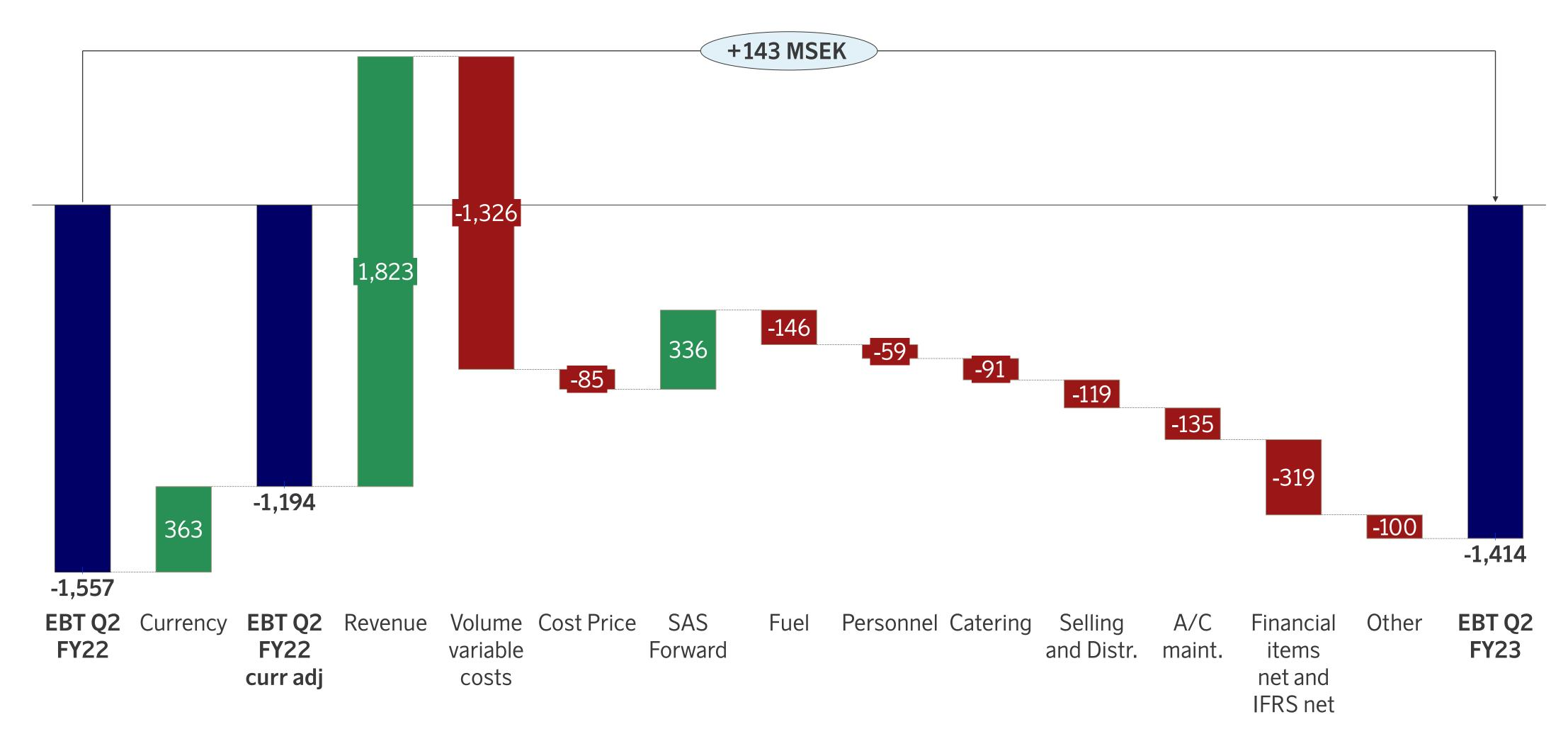
REVENUE DEVELOPMENT

MSEK



EBT DEVELOPMENT

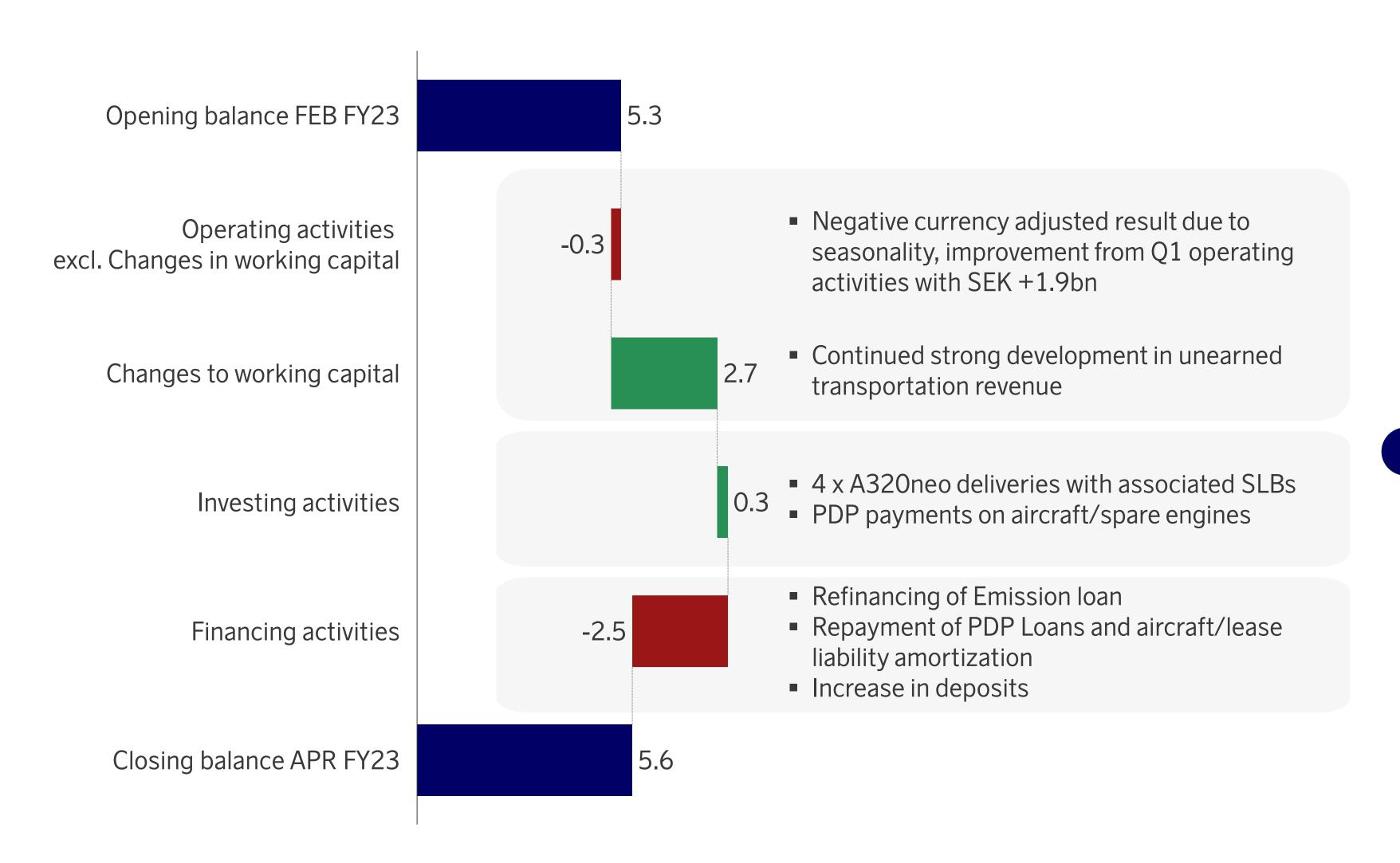
MSEK





CASH AND CASH EQUIVALENTS Q2 FY23

SEK billion

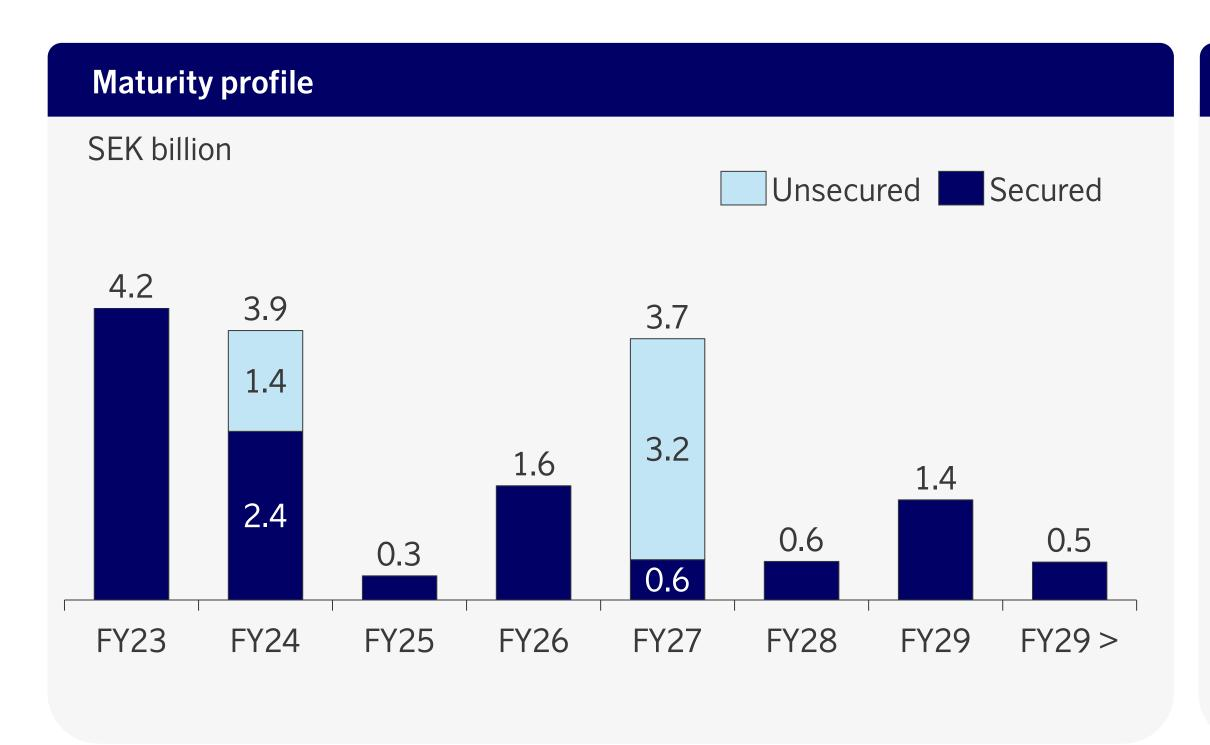



- Net outflows under financing activities
- Planned refinancing of Emission loan
- Still solid liquidity performance coming out of the winter season, driven by continued positive development in UTR





DEBT MATURITY PROFILE | AIRCRAFT ORDERS | HEDGES





Hybrid Notes

- State Hybrid note 1: SEK 5bn
- State Hybrid note 2: SEK 1bn
- Commercial Hybrid note: SEK 1.6bn

Hedges

- Fuel: 0% of expected fuel consumption hedged
- USD: 45% of USD hedged next twelve months
- NOK: 40% of NOK hedged next twelve months



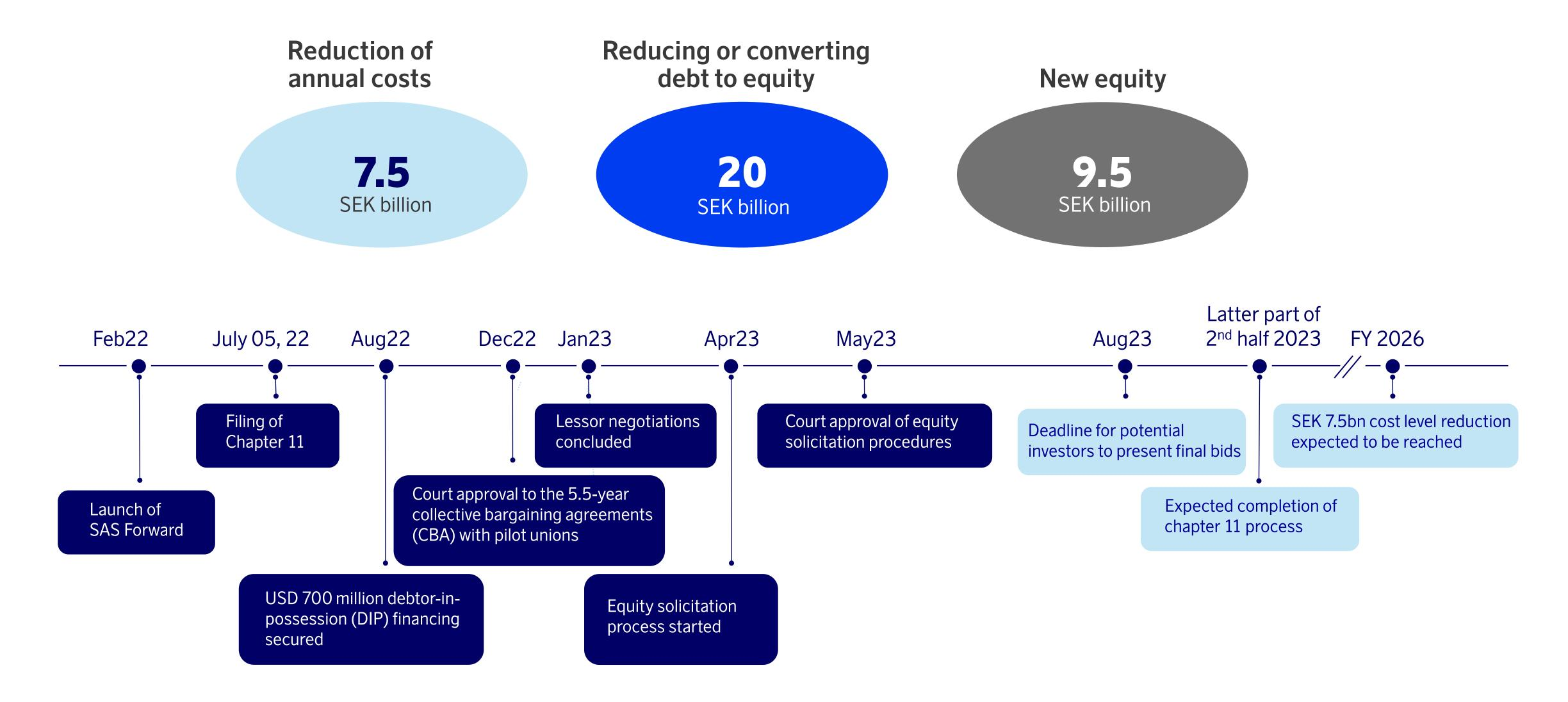


SAS FORWARD





SAS FORWARD AND CHAPTER 11





STEPS TOWARDS FOSSIL FREE AVIATION


- Two new partnerships contributing to the transition towards sustainable aviation - DSV and Sundsvall Municipality
- Biofuel ticket options launched
- SAS was again voted the most sustainable company within aviation industry in Sweden, according to Sustainable Brand Index (SBI)
- Offering reservations to SAS' first commercial electric flight



SAS' CONTRIBUTION TO MEDICAL EVACUATION | MEDEVAC

SAS transports wounded soldiers and critically ill patients from Ukraine to European hospitals










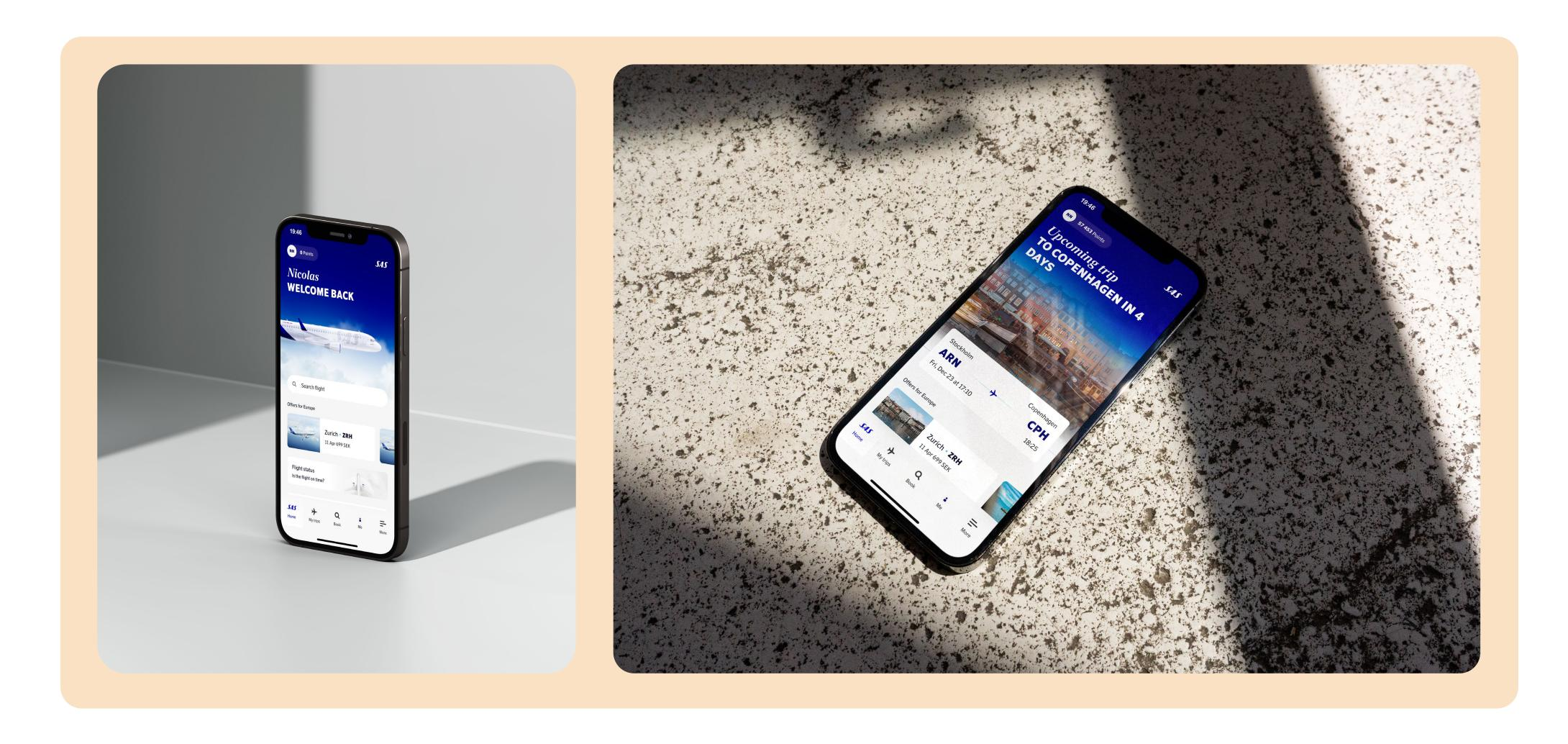






WEBBY AWARD

SAS won one of the most prestigious Internet awards for its redesigned mobile app





OUTLOOK



A large number of new routes and frequencies in upcoming summer and autumn



Progress with SAS FORWARD and the Chapter 11 process – equity solicitation process started



New financial projections reflecting improved long-term expectations for passenger demand, as well as a faster capacity rebound





Q&A



CONTACT

Investor Relations



investor.relations@sas.se



+46 (0)70 997 70 70

For more information:

Web: https://www.sasgroup.net/investor-relations

Financial Calendar

Monthly traffic data is generally issued on the fifth working day of every month. The detailed financial calendar is available at sasgroup.net under Investor Relations

Q3 Interim Report (May'23-Jul'23) 1 September 2023

30 November 2023 Year-end report (Nov'22-Oct'23)

