# INTERIM REPORT Q3 2023





### DISCLAIMER

This presentation and the information herein is not for publication, release or distribution, in whole or in part, directly or indirectly, in or into the United States, Australia, Canada, Japan or South Africa or any other state or jurisdiction in which publication, release or distribution would be unlawful or where such action would require additional prospectuses, filings or other measures in addition to those required under Swedish law.

The presentation is for informational purposes only and does not constitute an offer to sell or issue, or the solicitation of an offer to buy or acquire, or subscribe for, any of the securities mentioned herein (collectively, the "Securities") or any other financial instruments in SAS. No offer will be made to subscribers (including shareholders), or persons acting on behalf of subscribers, in any jurisdiction where applications for such subscription would contravene applicable laws or regulations, or would require additional prospectuses, filings, or other measures in addition to those required under Swedish law. Measures in violation of the restrictions may constitute a breach of relevant securities laws.

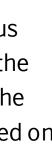
None of the Securities have been or will be registered under the U.S. Securities Act of 1933, as amended (the "Securities Act"), or the securities laws of any state or other jurisdiction in the United States, and may not be offered, pledged, sold, delivered or otherwise transferred, directly, except pursuant to an exemption from, or in a transaction not subject to, the registration requirements of the Securities Act and in compliance with applicable other securities laws. There will not be any public offering of any of the Securities in the United States.

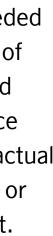
In the United Kingdom, this presentation is addressed to and directed only at, and is being communicated only to, persons who are "qualified investors" within the meaning of Article 2(e) of the UK version of the EU Prospectus Regulation, which forms part of UK domestic law by virtue of the European Union (Withdrawal) Act 2018, who are (i) persons who have professional experience in matters relating to investments falling within Article 19(5) of the Financial Services and Markets Act 2000 (Financial Promotion) Order 2005, as amended (the "Order"), or (ii) high net worth companies, unincorporated associations and other persons falling within Article 49(2)(a) to (d) of the Order, or (iii) persons to whom it may otherwise be lawfully communicated (all such persons referred to in (i), (ii) and (iii) above together being referred to as "Relevant Persons"). This presentation must not be acted on or relied on by persons in the United Kingdom who are not Relevant Persons.

This presentation contains forward-looking statements that reflect SAS' current view of future events as well as financial and operational development. These statements may include, without limitation, any statements preceded by, followed by or including words such as "intend", "assess", "expect", "may", "plan", "estimate" and other expressions involving indications or predictions regarding future development or trends and other words and terms of similar meaning or the negative thereof. These forward-looking statements have been prepared for illustrative purposes only, are not based on historical facts, are not guarantees of future performance, reflect SAS' beliefs and expectations, and are subject to known and unknown risks, uncertainties and assumptions and other factors that could cause actual events and performance to differ materially from any expected future events or performance expressed or implied by such forward-looking statements. As a result of these risks, uncertainties, assumptions and other factors, you should not place undue reliance on these forward-looking statements as a prediction of actual future events or otherwise. The information contained in this presentation is subject to change without notice and, except as required by applicable law, SAS does not assume any responsibility or obligation to update publicly or review any of the forward-looking statements contained in it, whether as a result of new information, future events or otherwise. Nothing in this presentation constitutes or should be construed as constituting a profit forecast.







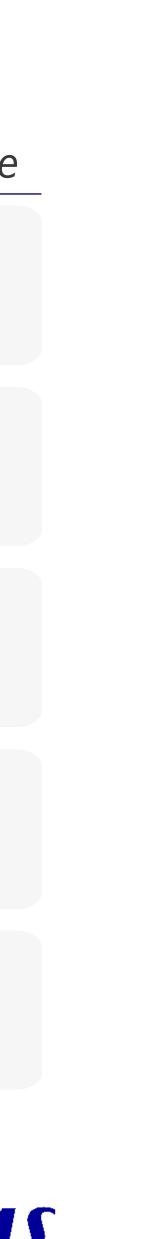


## **Q3 FY23 IN BRIEF**

- Almost **7 million** passengers
- RPK increased by **42%** and ASK increased by **36%**, year-on-year
- EBT of **SEK 457 million** first profitable quarter since 2019
- Strong ticket sales and healthy underlying demand continued ramp-up this winter
- Steady progress in our transformation plan SAS FORWARD and Chapter 11 process - equity solicitation process on track
- New additions to the team with extensive aviation experience
  - Ginger Hughes, Chief Transformation Officer 0
  - Paul Verhagen, Chief Commercial Officer 0

	Q3-23	Q3-22	Change
Passengers (000)	6,974	5,097	+37%
<b>Capacity ASK</b> (mill)	12,653	9,308	+36%
Revenue (MSEK)	13,173	8,580	+54%
<b>Operating expenses</b> (MSEK)	-11,596	-9,728	+19%
EBT (MSEK)	+457	-1,991	n.a.



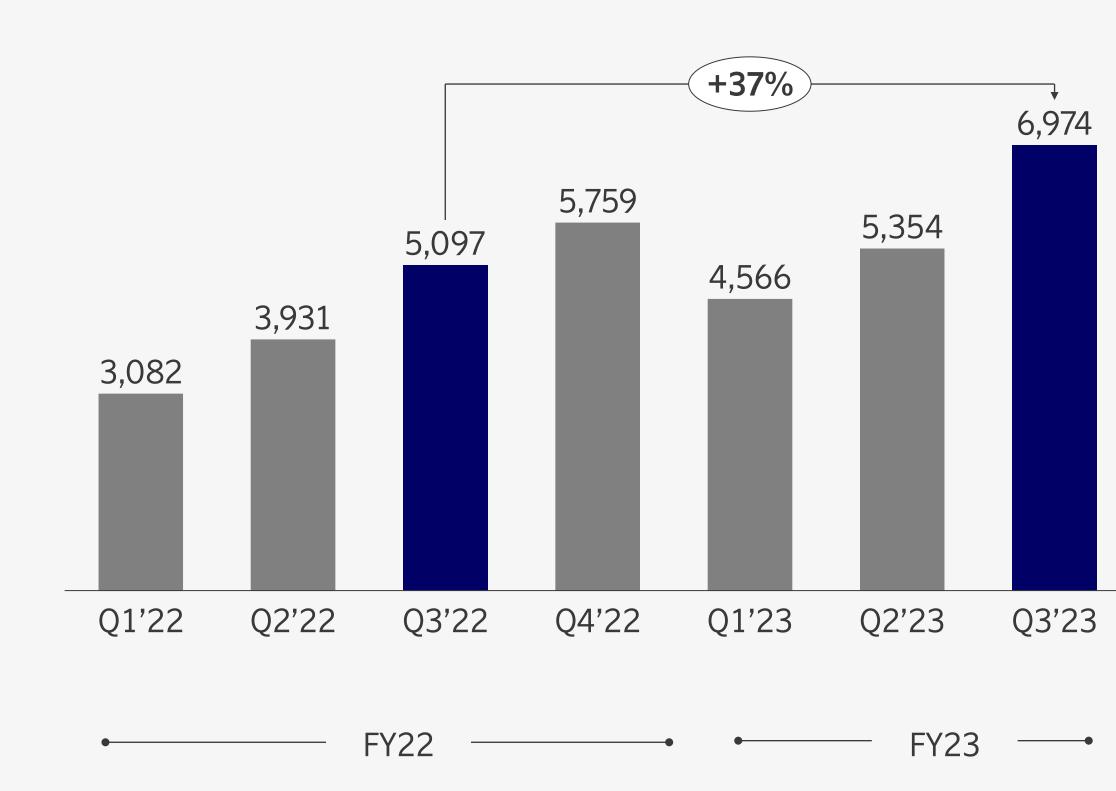


### **PASSENGER DEMAND**


Highest number of passengers since the beginning of the pandemic

- Almost **7 million passengers** up 37 percent yearon-year
- In total **30 new routes** during the summer season
- Two new direct intercontinental routes to Bangkok and Agadir, starting this fall
- Strong ticket sales during the quarter underlying demand for travel remained healthy

### SAS' total passengers (in thousands)

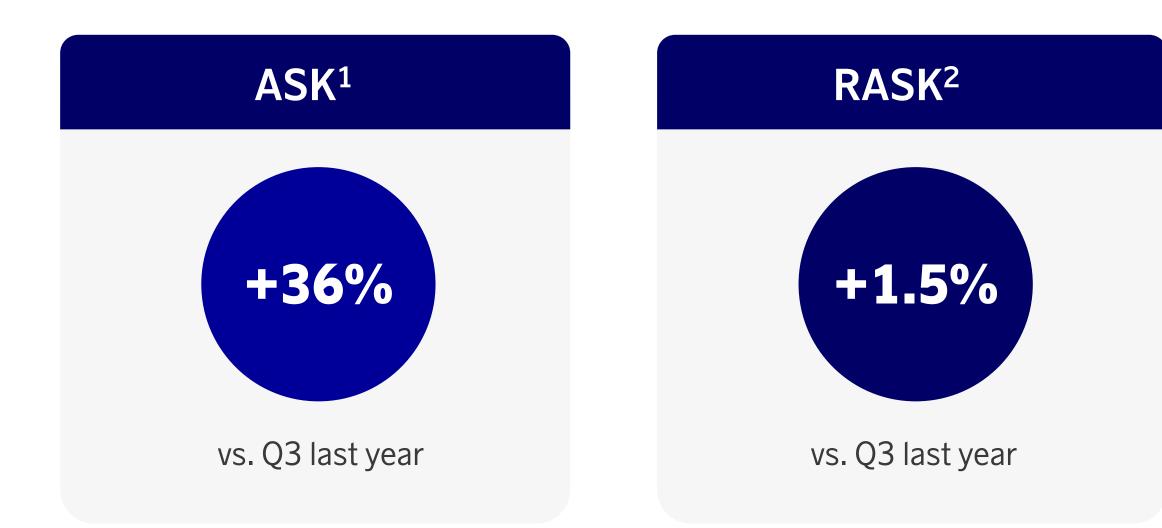







### **TRAFFIC INFORMATION**

Increased capacity, improved load factor, more departures year-on-year



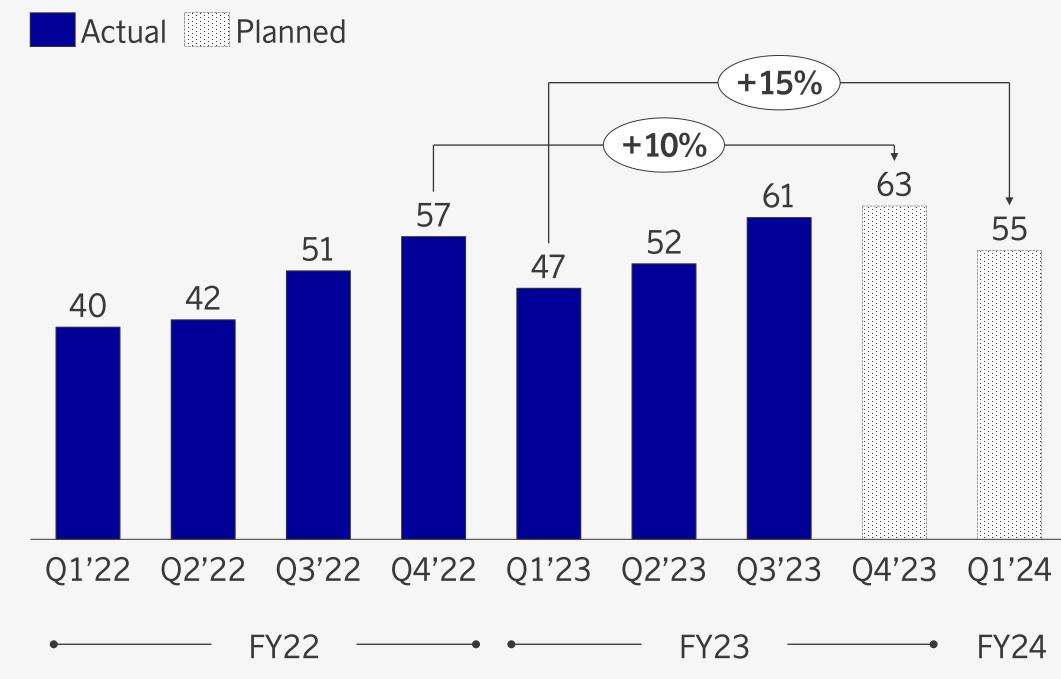
### Load factor<sup>1</sup>




<sup>1</sup> Total traffic <sup>2</sup> Scheduled passenger traffic



Total number of SAS operated flights (in thousands)








# FINANCIALS

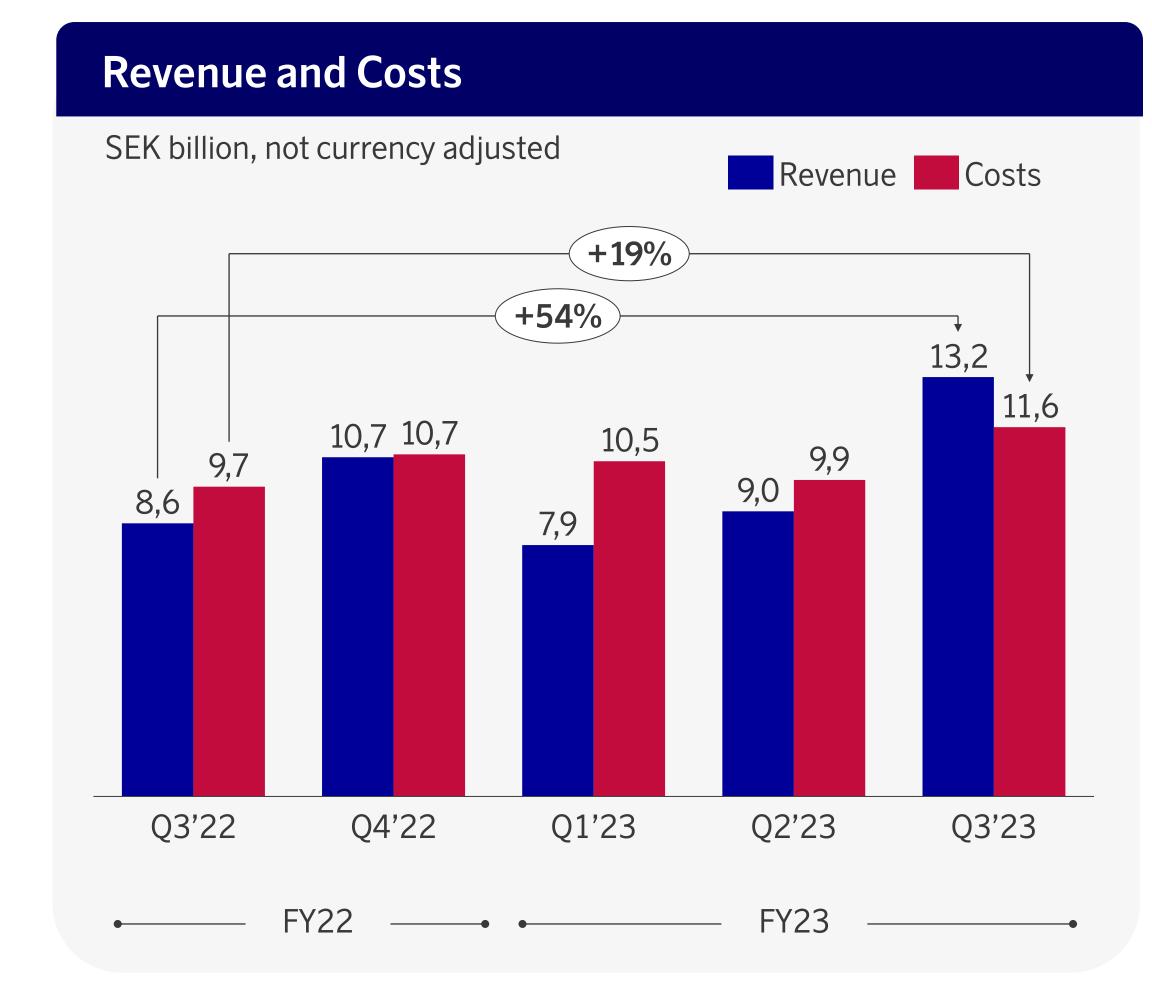








## **TOTAL REVENUE AND COST**



#### Revenue

- Increase in ASK (+36% vs. Q3 last year)
- Higher load factor (+3.7 p.p. vs. Q3 last year) ٠

### Cost

- Driven by increased production
- Negatively impacted by the exchange rate (USD / SEK)
- Positively impacted by lower jet fuel price

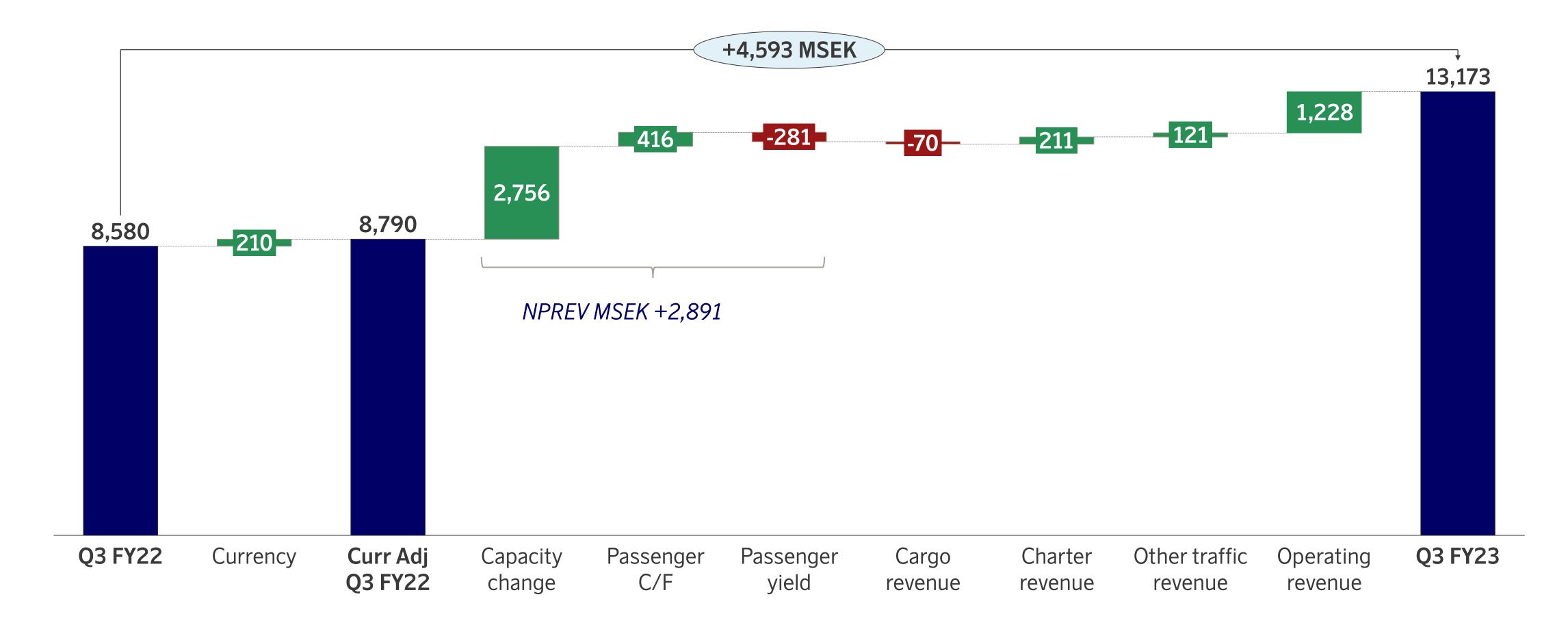
#### Summary

- Revenue increased by SEK 4.6 bn vs. Q3 last year
- Costs increased by SEK 1.9 bn vs. Q3 last year





### **REVENUE DEVELOPMENT (Q3) MSEK**







## **EBT DEVELOPMENT (Q3)**

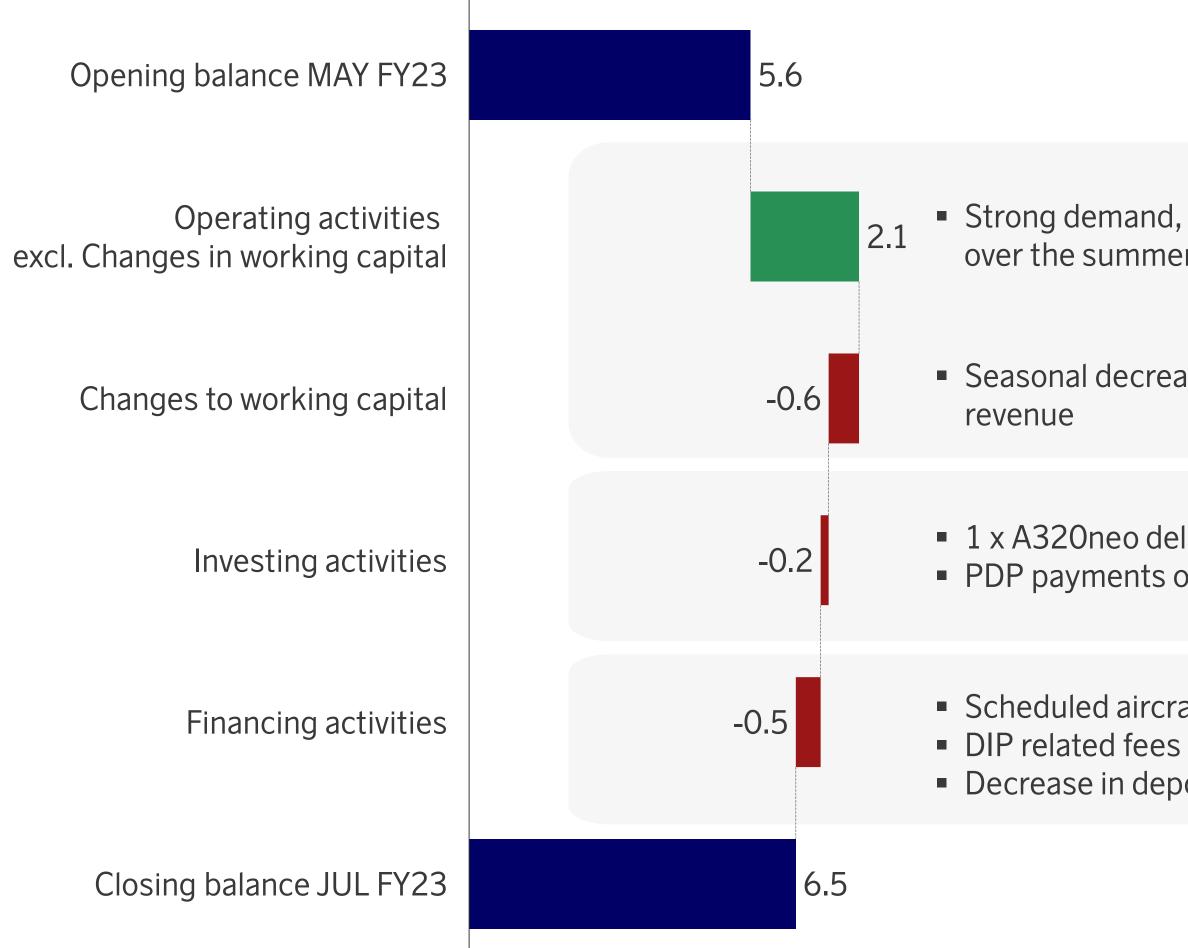
#### **MSEK**







## **CASH AND CASH EQUIVALENTS Q3 FY23** SEK billion



 Strong demand, driving higher operating revenue over the summer period

Seasonal decrease in unearned transportation revenue

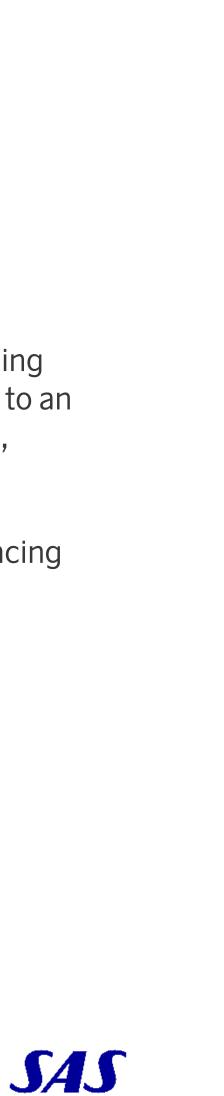
1 x A320neo delivery with associated SLB
PDP payments on aircraft/spare engines

Scheduled aircraft/lease liability amortization
DIP related fees
Decrease in deposits

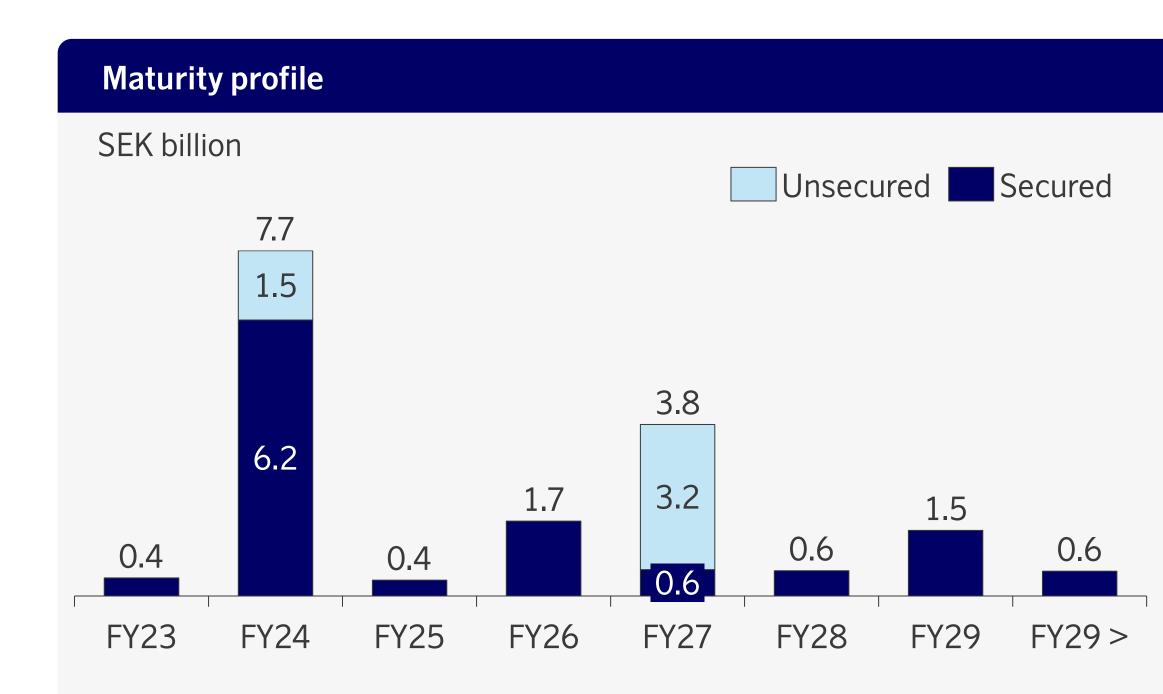
- Positive inflow from operating activities have contributed to an improved liquidity position, MSEK +900
- Limited investing and financing activity during the quarter







## DEBT MATURITY PROFILE | AIRCRAFT ORDERS | HEDGES

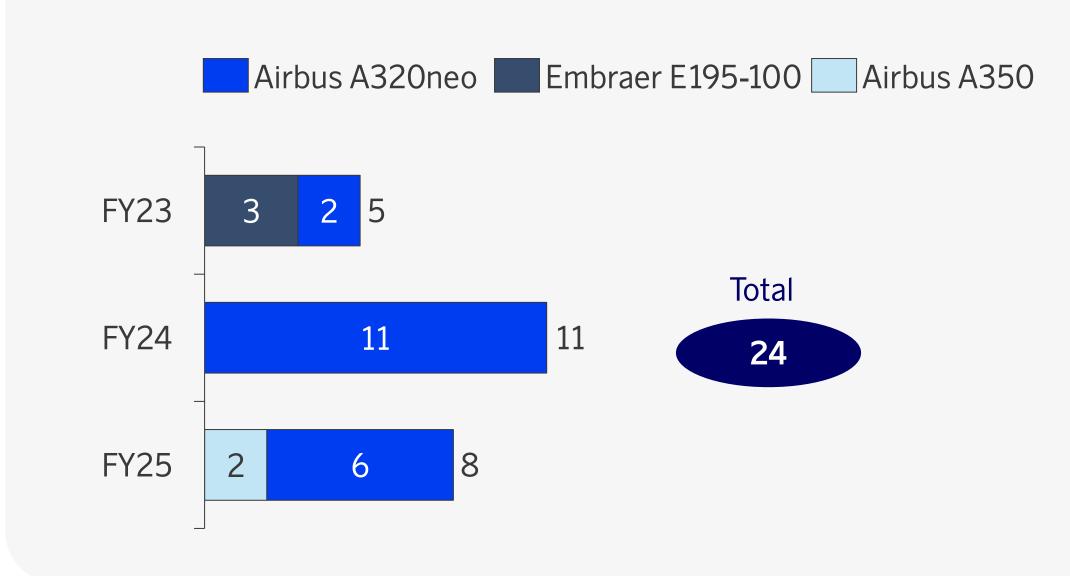


#### Hybrid Notes

- State Hybrid note 1: SEK 5bn
- State Hybrid note 2: SEK 1bn
- Commercial Hybrid note: SEK 1.6bn

#### Aircraft orders FY23-25

As of July 31, 2023




#### Hedges

- Fuel: 0% of expected fuel consumption hedged
- **USD:** 40% of USD hedged next twelve months
- **NOK:** 47% of NOK hedged next twelve months








# **SAS FORWARD**



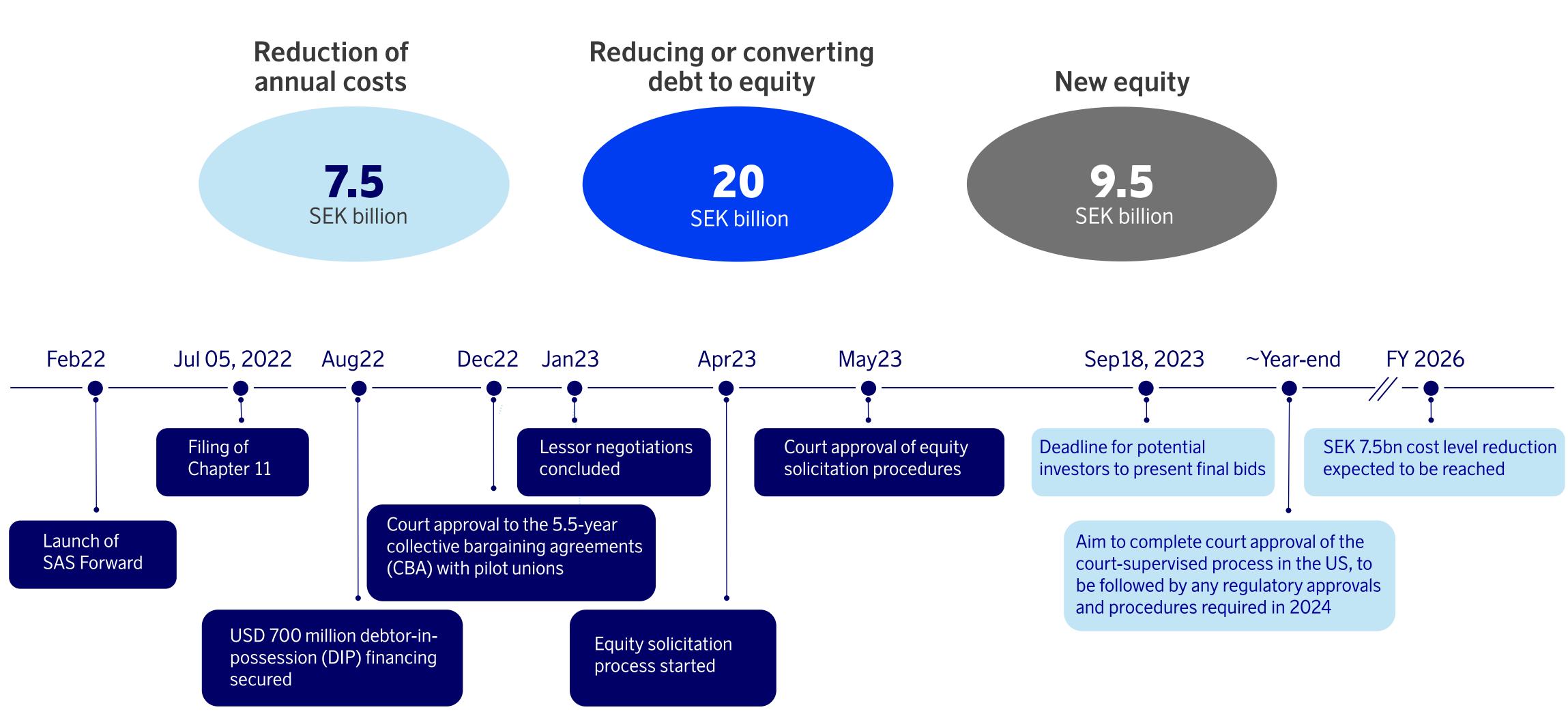








### **SAS FORWARD AND CHAPTER 11**





### **STEPS TOWARDS FOSSIL FREE AVIATION**

- Skellefteå Municipality joins SAS' Corporate Sustainability Program
- Seat reservations opened for first-ever commercial electric flight in Sweden, Norway and Denmark







First profitable quarter and highest number of passengers since 2019



Steady progress with equity solicitation process and building consensus for a plan of reorganization



**Continued ramp-up with a year-on-year increase in capacity this winter** Healthy underlying demand for travel, strong ticket sales















Investor Relations	
<u>investor.relations@sas.se</u>	
+46 (0)70 997 70 70	

#### For more information:

Web: <u>https://www.sasgroup.net/investor-relations</u>

Novem

Februa

March

May 30,

Septem

Decem

#### **Financial Calendar**

Monthly traffic data is generally issued on the fifth working day of every month. The detailed financial calendar is available at sasgroup.net under Investor Relations

nber 30, 2023	Year-end report (Nov 2022-Oct 2023)
ary 7, 2024	SAS Annual and Sustainability Report 2022/2023
7, 2024	Q1 Interim Report (Nov 2023-Jan 2024)
0, 2024	Q2 Interim Report (Nov 2023-Apr 2024)
mber 12, 2024	Q3 Interim Report (Nov 2023-Jul 2024)
nber 12, 2024	Year-end Report (Nov 2023-Oct 2024)



